



# Make yourself at home.





Is there a room in the house that holds more life than the kitchen? It's the dinnertime gathering spot, party place, quiet refuge, late night hangout, homework center, conference room, and kid's corner. So how do you go about creating your home's center of attention? By imagining all the wonderful stories it will tell.



### CABINETRY IS YOUR CANVAS.

Modern? Transitional? Classic? Cabinets are the foundation for a beautiful kitchen. Enjoy trying on infinite shades and styles.



### LANDING ON A LOOK YOU'LL LOVE. Gather images, room pics, and colors that catch your eye. You'll start to see similarities that will set your path.



Beyond visual elements, think through how you'll use your space. Consider storage, food prep, children, pets, and entertaining.



INVEST IN YOUR WISH LIST. An island workspace or added storage—or both? It's smart to add these elements now. They'll hold your attention—and their value.



**BUILDING DREAM KITCHENS STARTS HERE.** When you team up with Timberlake, you benefit from years of experience and refinement. Designed to last and built with care, our cabinets offer quality, style, and value you can believe in.

# Life happens here.





# Table of Contents

## **04** WHAT'S NEW & TRENDING

## 10 MODERN STYLES

New Haven Barnett Lausanne Sonoma

## **16** TRANSITIONAL STYLES

Charleston Maddox Corban Kinsdale Downing Fairfield

## 24 CLASSIC STYLES

Sierra Vista Windsor Beckley Canton

**30** BEYOND THE KITCHEN

Other Spaces Finishing Touches

## 40 FUNCTIONAL KITCHEN

- 42 AN INSIDE LOOK Features
  - Construction Materials

46 DOOR DETAILS

# The charm of Clove.

# Cozy. Rustic. Charming.

Step into a realm where timeless elegance meets modern allure with our newest revelation: Cherry Clove. Like a whispered promise of sophistication, this neutral-tone wood stain beckons you to embark on a journey of design transformation. With each grain, it breathes life into any space, infusing it with a captivating blend of richness and subtlety.



SONOMA CHERRY CLOVE



NEW FINISH



# Trend Watch

## WOOD GRAIN

Wood grain in cabinetry brings a cozy, rustic vibe that never goes out of style. It's like bringing a piece of nature right into your spaces, with each grain telling its own little story. Whether you're into sleek modern looks or prefer something more traditional, wood grain fits right in, adding warmth and character to any room. It's that touch of nature that makes your spaces feel cozy and inviting.



# The magic of Almond.

# A warm embrace for your space.

Imagine entering a room that feels like a warm hug, where every corner whispers comfort and style. That's the magic of Maple Almond! With its inviting warmth and subtle sophistication, this natural stain transforms your spaces into sanctuaries of tranquility and charm. Whether your space is sleek and modern or filled with eclectic charm, Maple Almond effortlessly blends in, adding depth and character to every nook and cranny.









# Built-in bliss.

# Where functionality meets fabulous.

Home built-ins aren't just storage—they're game-changers! Customized to fit your spaces perfectly, they declutter while adding serious style points. They blend seamlessly with any decor, making the most of every inch and giving your space that extra wow factor. Whether it's about crafting cozy spaces or showcasing personal treasures, built-ins are the key ingredient to giving homes that warm, welcoming feeling.

# Modern

# Crisp, clean, and chic.

Stunning in its sleek lines, modern cabinetry puts sophistication first. Subdued minimalism can set a tailored metropolitan aesthetic or take on a pristine Eurostyle influence. The simplicity of Shaker-style doors can bring an inviting warmth, even easing toward a fresh modern farmhouse look with details like more rustic hardware and a farmhouse sink.



**BOLD PAINT TRENDS** Painted cabinetry in whites and greys is a fresh, airy choice. The punch of a second color—like navy—is a bold trend. NATURAL WOOD TONES Natural wood is often a key element, either as the lead or an accent. CONTINUING CLEAN LINES The uncluttered modern look extends to every element of the cabinetry. A flat-front drawer, called a slab drawer, pairs with modern style.



Streamlined and uncomplicated, modern design uses limited embellishments. It celebrates open space, angles, and has a strong architectural energy.

# Less is More

# New Haven

## PORTFOLIO SELECT SERIES

With its wide Mission-style framing, New Haven's profile brings a casual upscale ease to a space. It's a handsome backdrop for a metropolitan minimalist vibe. Or use the clean lines to create a spacious and airy appeal.

> SPECIES Maple

> Painted Cherry

Duraform

HARDWARE

Required

## Features

CONSTRUCTION Mortise and tenon Recessed panel

DOOR DETAILS Full overlay

DRAWER FRONT

Slab Five-piece

> Be inspired! Take a virtual tour of a New Haven kitchen.





# Barnett

## PORTFOLIO SERIES

Barnett captures the rich combination of clean Shaker lines warmed by today's fresh painted look. A master of adaptability, Barnett creates a stately grace in a formal room or the casual welcome of a modern farmhouse retreat.

# Features

CONSTRUCTION Mortise and tenon Recessed panel

SPECIES Maple Painted

DOOR DETAILS

Standard overlay

DRAWER FRONT Slab

Duraform

HARDWARE

Recommended





TIMBERLAKE



# Sonoma

Slab

# Lausanne

## PORTFOLIO SERIES

Lausanne is Euro-style at its minimalist finest. The flat-panel design creates a singularly sleek look. The feel can be vital and dramatic or a simply refined allure. The choice of hardware, accessories, and décor set the mood.

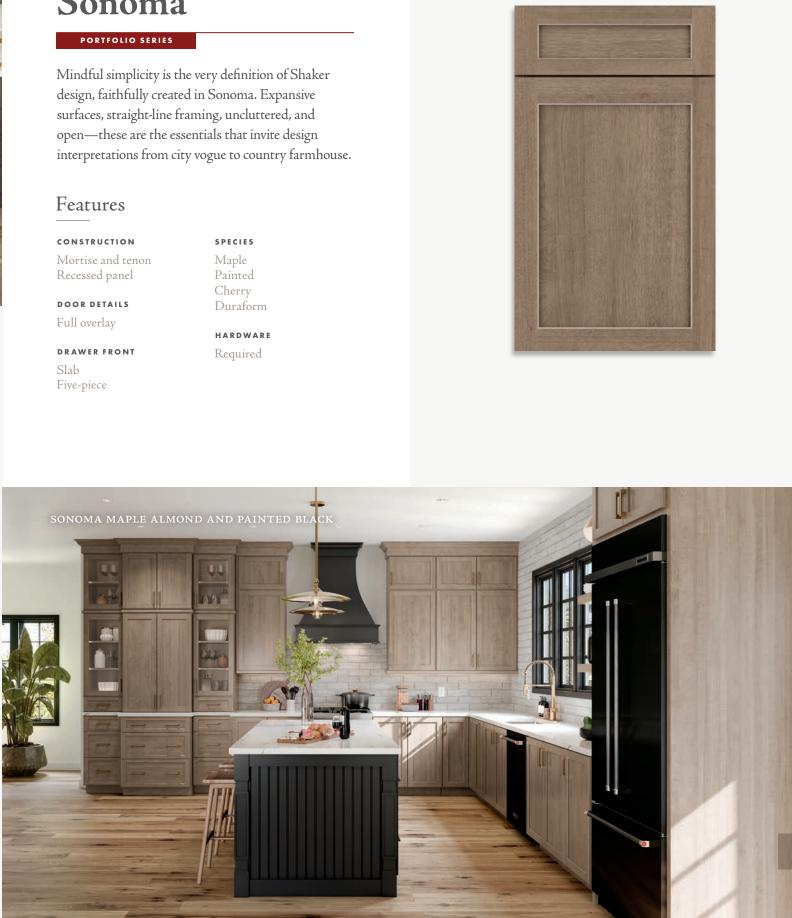
## Features

DRAWER FRONT	HARDWARE
Full overlay	Duraform
DOOR DETAILS	Cherry
T	Painted
Slab panel	Maple
CONSTRUCTION	SPECIES

Slab

RDWARE Required






# Transitional

# You can have it all.

A little bit traditional, a little bit modern. Transitional style lets you be you. A touch of woodwork detailing creates visual interest that's a foundation for your imagination. A daring pop of contemporary color with a vintage look furniture-style island? You can do that. Open shelves or glass doors? You choose one or maybe both. All the possibilities are there to be put together with a relaxed personal flair.





Transitional design is the choice that adapts, blends, and pulls together pieces across styles. You create the balance for a one-of-a-kind look all your own.

## CUSTOMIZED DETAILS

Woodworking details, such as beveling, mitered corners, and routing are understated but unmistakable.

### SUBTLE BUT IMPACTFUL

The clean, sleek profile of a recessed panel provides subtle visual interest and flexibility when it comes to design.

## ALL ABOUT SIGHTLINES

For a more modern vibe, think pristine lines, like slab drawers. For a more classic aesthetic, consider furniture-style legs on an island or furniture feet on cabinetry.



# Balanced Blend

# PAINTED PAIRINGS Pairing two shades of wood stain or paint can define different zones in a space. Two tones can also be used to create design drama. ACCENTUATE YOUR LOOK Range hoods—in styles from simple tapered to graceful valanced designs can accentuate a look. ROOM ACCENTS Transitional welcomes a medley of room accents, from colorful dishware to treasured mementos. Open shelving or glass doors put them on display.

# Charleston

## PORTFOLIO SELECT SERIES

Beauty is in the detailing of the Charleston collection. The recessed panel is bordered by layered edging and grooved lines, creating a composed, yet easy-going, design. It's a multifaceted choice that gives a fresh flair and enduring look to kitchens across genres.

## Features

CONSTRUCTION Mitered Recessed panel SPECIES Maple Painted Cherry

DOOR DETAILS Full overlay

DRAWER FRONT Five-piece

HARDWARE

Required





# Maddox

## PORTFOLIO SERIES

An inspired twist on Shaker style, Maddox elevates classic simplicity with an updated profile. Mitered corners and beveled tiering frame the recessed panel. The layered silhouette aesthetic sets the stage for transitional designs.

## Features

CONSTRUCTION Mitered Recessed panel

SPECIES Maple Painted

DOOR DETAILS Full overlay

HARDWARE Required

DRAWER FRONT

Slab Five-piece



Be inspired! Take a virtual tour of a Maddox kitchen.







# Kinsdale

## PORTFOLIO SERIES

The pairing of rhythmic lines and the elegant grace of a detailed frame makes Kinsdale the picture of luxury. Precise woodworking and thoughtful design set the refined tone that adapts to your creative vision.

## Features

CONSTRUCTION Mitered

Recessed panel

DOOR DETAILS Full overlay

Duraform HARDWARE Required

SPECIES

Maple Painted

Cherry

DRAWER FRONT Five-piece



Be inspired! Take a virtual tour of a Kinsdale kitchen.



## PORTFOLIO SERIES

Corban is defined by its attractive lines with a dash of eye-catching detail. The slim-profile beading that borders the interior of the Shaker-style doors makes for subtle beauty. It's a perfect starting point that inspires an array of personalized looks.

## Features

CONSTRUCTION Mortise and tenon Recessed panel

Maple

DOOR DETAILS Full overlay

HARDWARE Required

DRAWER FRONT Slab Five-piece





# SPECIES Painted





# Downing

## PORTFOLIO SERIES

Downing blends the look of a painted finish with the distinctive layered tiers of woodworking and sharp mitered corners. With its multi-dimensional construction and detailing, Downing has broad appeal that evolves with each unique design.

SPECIES

Duraform

HARDWARE

Recommended

# Features

**CONSTRUCTION** Mitered Recessed panel

**DOOR DETAILS** Standard overlay

**DRAWER FRONT** Five-piece



# Fairfield

### VALUE BUILT SERIES

Appealing lines and warm wood stains, all complemented by the craftsman's careful touch. The beauty of Fairfield is affordability without compromise. Quality, style, and value. Those are the traits that make Fairfield a smart design choice.

## Features

## CONSTRUCTION

Mortise and tenon Recessed panel

HARDWARE Recommended

SPECIES

Hardwood

**DOOR DETAILS** Standard overlay

**DRAWER FRONT** Decorative





# Classic

# All the details, all the time.

Embellishments, layering, and detailing are defining characteristics of classic design. This cabinetry puts the focus on more intricate artisan woodworking. The classic approach can lend itself to warm and intimate spaces, even to a countryside feel. Or, with the more elegant enhancements, it can create a mood of dignified refinement or the ambiance of distinguished luxury.





Classic style is about polished indulgence. It begins with the richly sculpted cabinet doors and drawer fronts, and it continues with a palette of accents to complete the look.

### PERSONALIZED TOUCHES

Displayed in glass cabinets or on open shelves, your keepsakes personalize the classic look.

### SETTING THE MOOD

Furniture-like additions set the classic mood. Consider decorative legs on islands, feet on base cabinets.

## DECORATIVE ACCENTS

Decorative crown molding and corbels are integral additions. Stacking multiple layers of complementary crown molding elevates the look.

# In a Word, Timeless

# STAINS AND PAINTS Natural wood stains are a prime choice for classic style, though painted looks are a handsome alternative. SILHOUETTE IS THE STORY Waterfall edges, beaded edges, beveling, miters, and grooving are trademarks of a classic styled door. CUSTOM-LOOKS A custom-look built-in furniture piece can be the centerpiece of a lux room. For example, a grand wine bar can be created with a wine rack cabinet, stem glass holder, and glass doors for display. TIMBE

# Sierra Vista

## PORTFOLIO SELECT SERIES

The intricate architecture and furniture details of Sierra Vista are the epitome of classic style. Multiple levels of woodworking are edged by beveled corners. It creates a picture-frame effect for the striking raised center panel. It's a luxurious look that elevates a room to high style.

## Features

**CONSTRUCTION** Mitered Raised panel

DOOR DETAILS

**SPECIES** Maple Painted Cherry

HARDWARE

Required

Full overlay

**drawer front** Five-piece





# Windsor

## PORTFOLIO SELECT SERIES

Windsor is a dignified statement of style, both polished and warmly welcoming. The intricately crafted, multi-tiered silhouette features beveling and finely detailed woodworking. It creates a play of light and shadow that adds depth and dimension.

# Features

**CONSTRUCTION** Mortise and tenon Raised panel

**DOOR DETAILS** Full overlay

HARDWARE


Required

SPECIES

Maple

Painted Cherry

**DRAWER FRONT** Decorative Five-piece



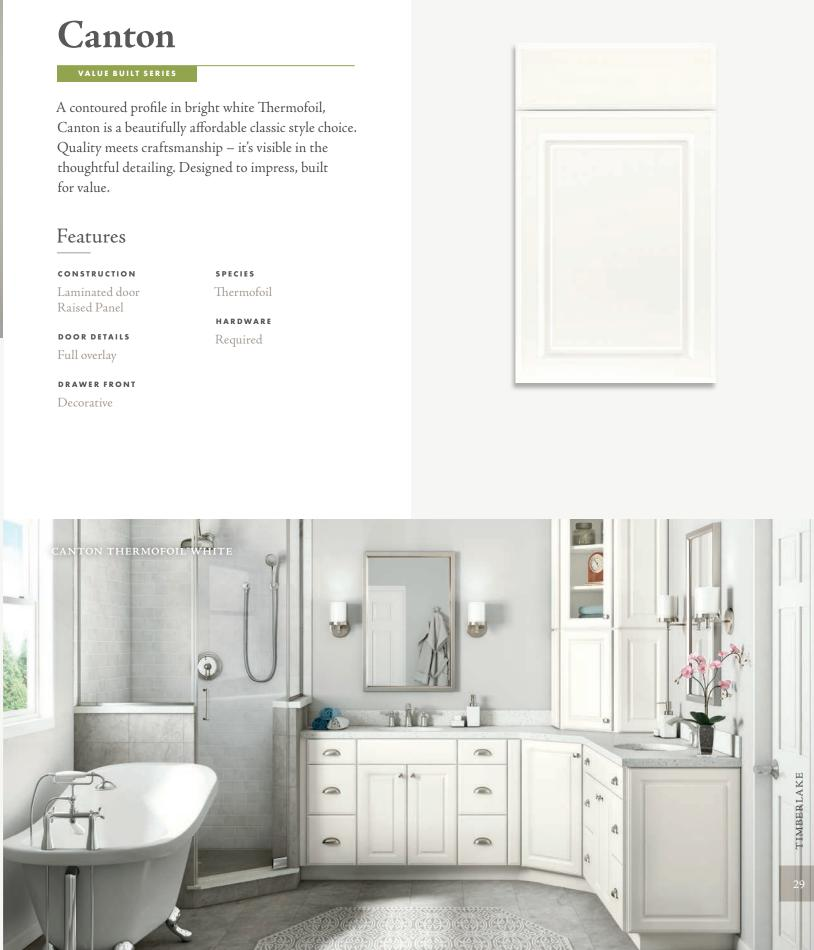


TIMBERLAKE



Laminated door

Required



# Beckley

## PORTFOLIO SERIES

The artful pairing of a multi-tiered door with the minimalism of a slab drawer front creates a versatile look that sets Beckley apart. The crisp angles of the raised-panel door are accented by a woodworked trim bordering the understated framing.

# Features

### CONSTRUCTION

Mortise and tenon Raised panel

SPECIES Maple Painted Thermofoil

HARDWARE

Required

DOOR DETAILS Full overlay

DRAWER FRONT Slab




Be inspired! Take a virtual tour of a Beckley kitchen.



# Beautiful cabinetry made for every room.

# Cabinetry is key to that welcoming, personal, and functional vibe.

Want an office that inspires productivity? Cabinetry provides built-in storage that keeps you organized in a personalized work environment. For an entryway, add elements to make hospitality effortless. In a laundry room, cabinetry pulls everything together to make a dirty job easier. And a storage-smart drop zone lets you leave the day behind in style.





Imagine the possibilities







# Think of your bathroom as the small space that offers big possibilities.

# Cabinetry lets you tran your own design.

Your vanity is the centerpiece of your dream bath. Timberlake cabinetry lets you create your own perfect expression of personal style. And functionality? Clever use of cabinetry helps you maximize storage with beautiful décor.

Cabinetry lets you transform the bathroom into an oasis of

# Cabinets create the big picture, but these elements carry your look to perfection.



# Crown Molding is High Impact

REACH NEW HEIGHTS

Finish the top of your cabinetry with a matching style of molding or a stack of complementary styles. It adds height to the room and enhances the overall look.









Polished Chrome

Satin Nickel



Brushed Copper

Verona Bronze

# Possibilities at Your Fingertips

ADD THE FINISHING TOUCHES THAT ARE ALL YOU A shape, a contour, a sheen. Handles, pulls, and knobs are the little things that say so much about design. Complement a look, or add a spark of surprise.



# Grand Openings

### YOUR UNIQUE STYLE ON DISPLAY

Glass doors create a feeling of light and spaciousness and provide a showcase for signature pieces. There's a perfect door for every kitchen design.



Weathered Nickel



Modern Brushed Gold





Matte Black

# The details that make all the difference.

# 10 options to accentuate your design.

Timberlake offers a great value, allowing you to spend more on options that personalize your kitchen for a custom feel. From modifications to decorative accents, these unique touches add convenience and beauty to any space.

## **1** TURN UP THE COLOR

Two tones of cabinetry can define areas, provide visual interest, or add a burst of personality.

### 06 SHOW OFF YOUR STYLE Glass door inserts let you display your favorite treasures and add a light airiness to the room.

## 02 CREATE YOUR NICHE

A drawer base cabinet and staggered upper cabinet depths form an attractive nook with lots of storage built in.

## 07 HIGH PRIORITY STORAGE

An increased-depth cabinet over the fridge means more accessible space and provides a built in look.

## 03 SPOTLIGHT THE RANGE

A stylish range hood completes your designthe centerpiece of a great kitchen.

### 08 STYLIZE EVERY SURFACE

Use decorative doors to finish off a run of cabinets with a furniture look.





## 04 CROWNING GLORY

Crown molding is the detail that transforms blank space to finished perfection.



## JUST-RIGHT LIGHT

With light rail molding, the under-cabinet task lighting you love stays out of sight.

### 05 BEAUTIFULLY FURNISHED

Decorative legs on islands and other furniture-like details are handsome designer elements.

### 10 HARDWARE MAGIC

Like jewelry for your cabinets, the choice of hardware can take a design in many directions.

# Smart additions make a kitchen work harder, so you don't have to.

Functional additions help you gain more work and storage space and reduce counter and drawer clutter. Everything you need is organized and close at hand.

# Kitchen Essentials

01 DEEP ROLL OUT TRAYS 05 BASE PANTRY PULL OUT

No more searching around in the back of the cabinet.

Smart storage for bakeware and trays.

The secret ingredient

**SPICE ORGANIZER** 

in cooking convenience.

04 PULL OUT WASTEBASKET The easy way to keep trash out of sight.

02 ROLL OUT TRAY DIVIDER

Adjustable shelves accommodate all your cooking must-haves.

# DRAWER WITH PEG DISH ORGANIZER AND SCALLOPED SLIDE-OUT SHELF

Includes adjustable pegs to handle different dish sizes.





# Cabinet Standard Features

These features are found on all series.



# An Inside Look

Quality comes standard on all Timberlake cabinetry. Our three series allow you to choose the perfect combination of features and options for your needs and budget. You can see the features common to every series in the diagram to the left. And rest assured that our warranty covers all cabinets and accessories against defects in materials and workmanship.

# Features by Cabinet Series

# Portfolio

In the Portfolio Select series, you'll see the features you expect in custombuilt cabinetry. This top-tier series promises on-trend style and attention to every detail.

### SERIES FEATURES

21" Deep, 5/8" Thick Premium Dovetail Hardwood Drawers

Full-Extension Cushion Close Hidden Glides

3/4" Thick Shelving

Adjustable Shelves

CushionClose® Hinges

## SERIES OPTIONS

Full Depth Shelves Furniture Ends Construction Plywood Ends Construction All Plywood Construction

Matching Interior

# Portfolio

Finely crafted and designed to inspire, the Portfolio series gives you our widest range of style choices, as well as upgrade options and smart features.

## SERIES FEATURES

Engineered Wood

Side-Mounted Drawer Glides

3/4" Thick Shelving

Adjustable Shelves

## SERIES OPTIONS

Hidden Glides

Full Depth Shelves

Matching Interior

# Construction options add lasting value

### CUSHIONCLOSE

No more noisy slamming doors, drawers and roll-outs. Cushion close technology provides smooth and quiet operation.

### ALL PLYWOOD CONSTRUCTION

This upgraded construction for cabinet sides, shelves, cabinet backs, toe kicks and hanging rails is the ultimate choice in durability and stability.

### FULL EXTENSION GLIDES

Now it's easy to reach all the way to the back of a 21-inch drawer. Glides handle the weight of heavy loads and slide with ease.

### FURNITURE END CONSTRUCTION

For cabinets with exposed ends, this flush look uses <sup>3</sup>/<sub>4</sub>" thick plywood with matching wood veneer to give cabinets the finished look of fine furniture.



21" Deep Drawers, 1/2" Thick

21" Deep, 5/8" Thick Premium Dovetail Hardwood Drawers

CushionClose® Hinges

Full-Extension Cushion Close

Furniture Ends Construction

Plywood Ends Construction

All Plywood Construction



The Value Built series is designed to bring Timberlake craftsmanship, features, and style a smart and beautiful choice for value-conscious homebuyers.

## SERIES FEATURES

18" Deep Drawers, 1/2" Thick Engineered Wood

Side-Mounted Drawer Glides

1/2" Thick Shelving

Adjustable Shelves

## SERIES OPTIONS

Full Depth Shelves Matching Interior

It's a beautiful fact of nature: no two pieces of wood are exactly alike.


# It's important to understand what to expect. Even wood from the same tree shows variations, which contributes to the beauty and distinction of fine cabinetry.

# Natural Factors

The following characteristics are natural and are not considered defects:

- Naturally occurring color, grain, and texture differences
- Color deviations, even within the same section of wood
- Differences between open and closed-grain areas
- + Visible mineral streaks

Just as wood naturally expands and contracts, so do door joints. Periodically, you may see hairline cracks in the finish surface at the joints. These are normal and do not affect the integrity of the door.



# Care & Cleaning

Your cabinetry is extremely resistant to stains and surface damage that can be caused by common household items. However, to further protect the original factory finish:

- + Wipe up spills immediately using a clean cloth and mild soaps
- Dust your cabinets periodically using a soft, slightly dampened, lint-free cloth
- Read all cabinet care guidelines and cleaning product instructions carefully

# Environmental Factors

Cabinetry added at a later date may not match the original cabinets installed and samples may no longer have a true color representation. This may be due to:

• Exposure to sunlight, smoke, • Change in door samples or and chemicals displays due to age

Because of environmental factors, Timberlake is not responsible for texture differences or color and wood grain variations in materials used in your cabinets.







# The Materials

## 01 CHERRY

Cherry, a closed-grain, uniformtexture hardwood, shows distinctive curly figures and pin knots. Natural pale-yellow sapwood to reddishbrown heartwood darkens over time. It's attractive in a deep stain.

## 02 MAPLE

Maple is an extremely hard wood with a fine, even texture. Color can be light to cream-colored. Its uniform straight grain may show wavy, bird's eye, or burl graining. Popular for its durability and luster.

### 03 DURAFORM

Duraform uses advanced manufacturing to bond foils and coatings to medium-density fiberboard, high-density fiberboard, and similar materials for exceptional stability, consistency, and durability.

### 04 PAINTED

Painted finishes combine hardwoods and engineered materials for stability, consistency, and durability, with minimal grain visibility. Joint lines may appear due to the wood's natural expansion and contraction.

### 05 HARDWOOD

Hardwoods include densestructured maple, oak, birch, cherry, hickory, poplar, and ash. Color ranges from light blonde to dark reddish-brown. Variations of graining, color, and mineral streaks are natural.



### 06 THERMOFOIL

Thermofoil is a process that bonds a thick vinyl film to a warp-resistant engineered wood core. Because color is throughout the film, the surface is durable, easy-clean, and resistant to chipping and cracking.

Door	Sierra Vista	Charleston	New Haven	New Haven	Windsor	Windsor	Beckley	Maddox	Maddox	Lausanne	Kinsdale	Corban	Corban	
Styles														
OVERLAY	Full Overlay	Full Overlay	Full Overlay	Full Overlay	Full Overlay	Full Overlay	Full Overlay	Full Overlay	Full Overlay	Full Overlay	Full Overlay	Full Overlay	Full Overlay	
INSERT PANEL	Raised	Recessed	Recessed	Recessed	Raised	Raised	Raised	Recessed	Recessed	Slab	Recessed	Recessed	Recessed	
DRAWER FRONT	5-Piece	5-Piece	5-Piece	Slab	5-Piece	Decorative	Slab	5-Piece	Slab	Slab	5-Piece	5-Piece	Slab	
SPECIES + FINISHES /	RYE   ALMOND   LATTE   COGNAC   TRUFFLE   SLATE   AMBER   CLOVE   SLATE   SLATE   VANILLA   BISCOTTI GLAZE   HARBOR   EMBER GLAZE   BOULDER   SAGE   MIST   NAVY   BLACK	RYE   ALMOND   LATTE   COGNAC   TRUFFLE   SLATE   AMBER   CLOVE   SLATE   BISCOTTI GLAZE   HARBOR   EMBER GLAZE   BOULDER   SAGE   MIST   NAVY   BLACK	RYE ALMOND LATTE COGNAC TRUFFLE SLATE SLATE CLOVE SLATE LINEN VANILLA HARBOR STONE BOULDER SAGE MIST NAVY BLACK	RYE ALMOND LATTE COGNAC TRUFFLE SLATE SLATE CLOVE SLATE LINEN VANILLA HARBOR STONE BOULDER SAGE MIST NAVY BLACK	RYE   ALMOND   LATTE   COGNAC   TRUFFLE   SLATE   AMBER   CLOVE   SLATE   DEVENER GLAZE   VANILLA   BISCOTTI GLAZE   HARBOR   EMBER GLAZE   STONE   BOULDER   SAGE   MIST   NAVY   BLACK	RYE ALMOND LATTE COGNAC TRUFFLE SLATE SLATE CLOVE SLATE LINEN PEWTER GLAZE VANILLA BISCOTTI GLAZE HARBOR EMBER GLAZE STONE BOULDER SAGE MIST NAVY BLACK	RYE ALMOND LATTE COGNAC TRUFFLE SLATE LINEN PEWTER GLAZE VANILLA BISCOTTI GLAZE HARBOR EMBER GLAZE STONE BOULDER SAGE MIST NAVY BLACK	RYE ALMOND LATTE COGNAC TRUFFLE SLATE SLATE UNEN PEWTER GLAZE HARBOR EMBER GLAZE BISCOTTI GLAZE HARBOR EMBER GLAZE STONE BOULDER SAGE MIST NAVY BLACK	RYE ALMOND LATTE COGNAC TRUFFLE SLATE SLATE LINEN PEWTER GLAZE VANILLA BISCOTTI GLAZE HARBOR EMBER GLAZE STONE BOULDER SAGE MIST NAVY BLACK	RYE ALMOND LATTE COGNAC TRUFFLE SLATE SLATE CLOVE SLATE LINEN VANILLA HARBOR STONE BOULDER SAGE MIST NAVY BLACK	RYE ALMOND LATTE COGNAC TRUFFLE SLATE SLATE SLATE LINEN PEWTER GLAZE HARBOR EMBER GLAZE STONE BOULDER SAGE MIST NAVY BLACK	RYE ALMOND LATTE COGNAC TRUFFLE SLATE SLATE UNEN PEWTER GLAZE HARBOR EMBER GLAZE STONE BOULDER SAGE MIST NAVY BLACK	RYE ALMOND LATTE COGNAC TRUFFLE SLATE SLATE LINEN PEWTER GLAZE VANILLA BISCOTTI GLAZE HARBOR EMBER GLAZE STONE BOULDER SAGE MIST NAVY BLACK	
* Features an engineered wood center panel for a superior finish excluding Maddox, New Haven,														
Lausanne, Beckley & Barnett feature all MDF Construction. ** Duraform: Breeze cabinet exterior is finished in Linen; Drift cabinet exterior is finished in Harbor			BREEZE DRIFT							ESPRESSO BREEZE DRIFT	LINEN HARBOR STONE ESPRESSO			
THERMORG							WHITE							
SERIES	Portfolio							Portfolio						



Sonoma	Sonoma	Downing	Barnett	Canton	Fairfield			
Full Overlay	Full Overlay	Standard Overlay	Standard Overlay	Full Overlay	Standard Overlay			
Recessed	Recessed	Recessed	Recessed	Raised	Recessed			C
5-Piece	Slab	5-Piece	Slab	Decorative	Decorative			
RYE ALMOND LATTE COGNAC TRUFFLE SLATE	RYE ALMOND LATTE COGNAC TRUFFLE SLATE		RYE ALMOND LATTE COGNAC TRUFFLE SLATE					
AMBER CLOVE SLATE	AMBER CLOVE SLATE							
LINEN	LINEN		LINEN					
VANILLA	VANILLA		VANILLA					
HARBOR	HARBOR		HARBOR					
STONE BOULDER SAGE MIST	STONE BOULDER SAGE MIST		STONE BOULDER SAGE MIST				It's time to cre	ate you
BLACK	NAVY BLACK		BLACK		RYE TRUFFLE		Start with Timberlake.	Visit Tim detailed ir share your design pro
LINEN	LINEN	LINEN	LINEN					E I E Scan y E T
STONE ESPRESSO	STONE ESPRESSO	STONE ESPRESSO	STONE ESPRESSO					
				WHITE				
				WITTE		_		
					Value			



# ur story.

imberlake.com for more inspiration and l information about our products. And our Timberlake plans with your builder or professional for a room you're sure to love.

n now to visit Timberlake.com!



p.o. box 1980 Winchester, virginia 22604 Timberlake.com

©2024 American Woodmark Corporation 5/24 TBL98489